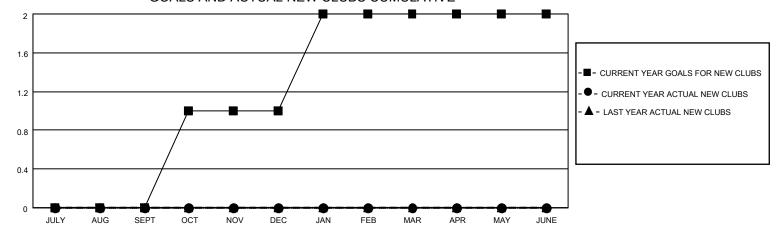
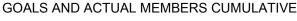
MONTHLY MEMBERSHIP PROGRESS REPORT

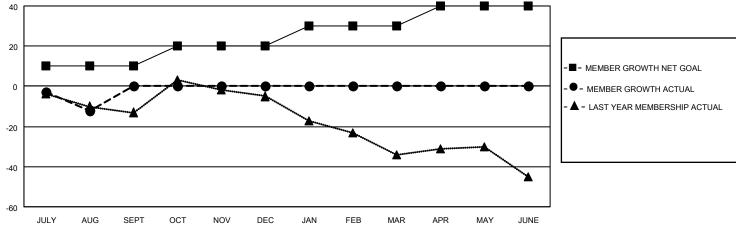
LOCATION MONTANA District 37 Results as of: 8/31/2021

Clubs RESULTS FOR 2021-2022				Members RESULTS FOR 2021-2022			
JULY/AUG/SEPT	0	0	1	JULY/AUG/SEPT	10	17	23
OCT/NOV/DEC	1	0	0	OCT/NOV/DEC	10	0	0
JAN/FEB/MAR	1	0	0	JAN/FEB/MAR	10	0	0
APR/MAY/JUNE	0	0	0	APR/MAY/JUNE	10	0	0

GOALS AND ACTUAL NEW CLUBS CUMULATIVE







DROPPED CLUBS: 1		8 CLUBS OF 66 ADDED 1 OR MORE NEW MEMBERS	GENDER DISTRIBUTION		
		MALE		1,122 (70.43%)	
			FEMALE 471 (29.57%)		
DROPPED MEMBERS			NON BINARY	0 (0.00%)	
			PREFER NOT TO ANSWER	0 (0.00%)	
DECEASED	3			` ,	
CLUB CANCELLED	0	CLICK HERE FOR CUMULATIVE	TOTAL FAMILY UNIT MEMBERS 292		
OTHER	20	MEMBERSHIP DATA			
TOTAL	23		FAMILY MEMBERS PAYING HALF DUES 147		